

## aspenhome

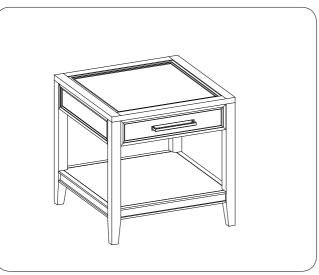
TOOLS REQUIRED (NOT PROVIDED)

PHILLIPS SCREWDRIVER

Distributed by Furniture Values International, LLC

## ITEM NO: I631-9140 End Table

Thank you for purchasing this quality product. Be sure to check all packing material carefully for small parts that may come loose inside the carton during shipment.

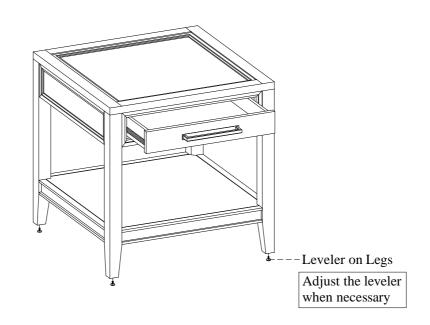


## HARDWARE LIST:

No.	Description	Sketch	Quantity
A	Hex Bolt Ø1/4" x 2"	Junum	8 PCS
В	Lock Washer Ø1/4"	Q	8 PCS
C	Flat Washer Ø1/4" x 3/4"	0	8 PCS
D	Allen Wrench 4mm		1 PC

COMPONENTS LIST:				
No.	Description	Sketch	Quantity	
1	Table Top		1 PC	
2	Shelf Frame	0	1 PC	
3	Leg		4 PCS	

## FUNCTIONALITY INSTRUCTION



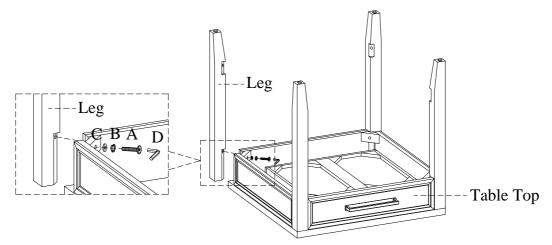
BEFORE USING THIS PRODUCT PLEASE READ, UNDERSTAND, AND FOLLOW THESE INSTRUCTIONS. Save these instructions for future reference. FOR INDOOR USE ONLY



Distributed by Furniture Values International, LLC

ITEM NO: I631-9140 End Table

<u>STEP 1:</u> Lay the table top face down on a soft surface. Attach the legs to table top by using 4 bolts(A), lock washers(B), flat washers(C) with an allen wrench(D). Do not completely tighten bolts.



<u>STEP 2</u>: Attach the shelf frame to legs by using 4 bolts(A), lock washers(B), flat washers(C) with an allen wrenchs(D). Completely tighten all bolts. Turn the assembled table to the upright position.

