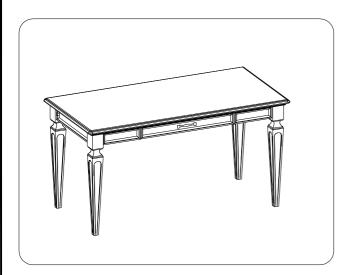


## **ASSEMBLY INSTRUCTIONS**

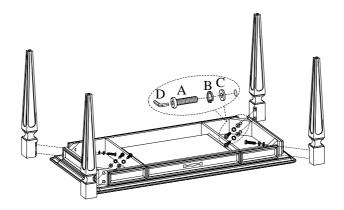
ITEM NO: I91-360WD 60" Writing Desk

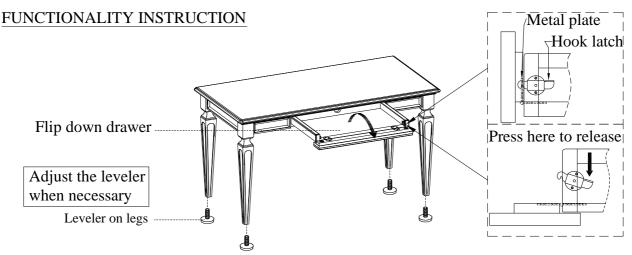
Thank you for purchasing this quality product. Be sure to check all packing material carefully for small parts that may come loose inside the carton during shipment.



TOOLS REQUIRED (NOT PROVIDED)			
PHILLIPS SCREWDRIVER			
COMPONENTS LIST:			
No.	Description	Sketch	Quantity
1	Desk Top		1 PC
2	Leg		4 PCS
HARDWARE LIST:			
No.	Description	Sketch	Quantity
A	Bolt Ø5/16"*2"	0	8 PCS
В	Lock Washer Ø5/16"		8 PCS
С	Flat Washer Ø5/16" *3/4"	0	8 PCS
D	Allen Wrench 5mm		1 PC

<u>STEP 1:</u> Put the desk upside down on a soft surface and attach the legs to the desk using 8 bolts(A), lock washers(B) and flat washers(C). Return the desk to the upright position.





BEFORE USING THIS PRODUCT PLEASE READ, UNDERSTAND, AND FOLLOW THESE INSTRUCTIONS. Save these instructions for future reference.

FOR INDOOR USE ONLY